

## For further information, contact:

ANMAC GPO Box 400 Canberra ACT 2601 Phone: (02) 6257 7960 www.anmac.org.au

# **Contents**

Message from Chair and Interim CEO	2
Introduction	4
Our vision	5
Our mission	5
Our strategic objectives	5
Our values	5
Who we are	6
Board of Directors	6
The Accreditation Committee Members	7
Senior Management	7
Educating the Nurse and Midwife of today & the future	8
Contributing to the Nursing & Midwifery Workforce	10
International and National Collaboration	12
Consultations	13
Collaboration	13
Financials	14

# Message from Chair and Interim CEO

## Welcome to the Australian Nursing and Midwifery Accreditation Council (ANMAC) annual report for 2022/2023.

As the appointed accreditation and skilled migration authority for nursing and midwifery, we are proud to accredit and assess the following:

- · Registered nurses
- Enrolled nurses
- Nurse practitioners
- Midwives

The COVID-19 tail still impacts the assessment of placement availability, but we see the end in sight. Many thanks for collaborating with the Council of Deans of Nursing and Midwifery (CDNM) and the Nursing and Midwifery Board of Australia (NMBA).

Over the last few years, ANMAC has focused on the quality cycle, inputs, comparisons, and models of outputs. Seeking our interprofessional comparisons and models, we have needed to be vigilant in skills migration, cyber security, and fraud. Quietly behind the scenes, as part of a striving quality cycle, we review and implement changes focused on our users' experience, leveraging information technology opportunities to provide data.

ANMAC continues its vital role underpinning the challenges in the workforce in nursing and midwifery as we contemplate future healthcare, mobility of the workforce and changes on the horizon arising from royal commissions and government reviews. We are actively participating in reviews of nursing and midwifery; more details in our collaboration section.

Nothing is done all by itself. You can't do it alone – and so, it is with the community and people of ANMAC. We have surrounded ourselves with a really strong team who have complementary abilities.

But to make it work, we have inspired trust and confidence in a common purpose and ambition. We apply our values lens to all we do and are guided by the values in our strategies.

The strength of our approach is our balance of members and an independent board of directors, who provide context and keep ANMAC guided on regulation, good governance, and industry changes.

ANMAC has long been committed to ensuring nurses and midwives have the appropriate level of education to provide culturally safe nursing care for First Nations Peoples. Since 2012, in consultation with First Nations nurses, midwives and academics, Nursing and Midwifery accreditation standards require that nursing and midwifery programs contain a subject that addresses the history, health, wellness and culture of the Aboriginal and Torres Strait Islander Peoples. This commitment extends to ensure First Nation Peoples are represented on Accreditation Committees, and all staff have completed Cultural Safety Training.





**L to R:** Lorraine Sheppard, Chair of the Board and Greg Cantwell, Interim CEO

Recently, we have seen considerable change "at the top" with a new Interim CEO and Chair of the Board. As outgoing CEO Fiona Stoker, Chair Wendy Cross and Margaret Gatling, Accreditation Director, we thank them and wish them well as they conclude their terms of appointment.

What this does is bring fresh eyes to ANMAC. Change is often a little uncomfortable, but what an exciting time for us to take the role of Chair of the Board, having joined the ANMAC board in 2017 and Interim CEO in April 2022.

We continue to apply more flexible working arrangements to enable access whilst attracting and retaining staff, many of whom are nurses and midwives; accommodation of new working environments. Necessarily, we are strengthening IT, our outward-facing portals and quality assurance constantly. Big legacy projects are being tackled in IT and cyber security, as well as using it for onboarding and moderating our assessors in accreditation.

We are customer-facing – helping others to get things done, supporting our provider's journey and our information requirements for accreditation and assessment. Thank you to those who provided feedback to our recent survey, which we, as part of our strategy planning, sought out your views. Feedback can feel challenging but is essential, and we have completed a board review and skills matrix review.

ANMAC continues its thinking broadly and for the long term. Accreditations have increased, and we have responded with a significantly reduced average time to accredit. Supporting the future health workforce, our skilled migration assessment has exploded in number.

We would like to personally thank the dedicated nurses, midwives and nurse practitioners who continue to contribute to our accreditation and skilled migration committee panels and welcome us to site visits.

We are very grateful to our many partners, including the Council of Deans of Nursing and Midwifery, the Nursing and Midwifery Board of Australia and the many organisations we collaborate with. Thank you to our fellow Board members, executive team, staff, and everyone for a fantastic year.

**Lorraine Sheppard** Chair of the Board Greg Cantwell
Interim CEO

## Introduction

Australia Nursing and Midwifery
Accreditation Council (ANMAC) is the
external and independent accreditation
entity under the National Law by
agreement with the Nursing and
Midwifery Board of Australia (NMBA).

In addition, ANMAC assesses the qualifications and skills of internationally qualified nurses, midwives, and related health practitioners who wish to migrate to Australia through agreements with the Department of Home Affairs.

Through this work, ANMAC contributes to educating the Nurse and Midwife of today and the future, and Australia's Nurse and Midwifery workforce.

## Our vision

Excellence in Nursing and Midwifery education and accreditation to achieve high quality healthcare for all Australian communities.

## Our mission

We take the lead to:

- develop and implement evidence-based standards for the accreditation of education programs for nurses and midwives
- determine the capability of internationally qualified nurses and midwives to practice in the Australian context.

## Our strategic objectives

Our priority is to protect the health and safety of the Australian community by establishing high-quality standards of nursing and midwifery education, training, and assessment. Our Strategic Objectives for 2021–2024 are:

- 1. Respectful relationships.
- 2. Lead, collaborate and innovate quality accreditation and assessment.
- 3. Promote Aboriginal and Torres
  Strait Islander health and cultural safety.
- 4. Business for the future.

## Our values

## **Accountability**

We do what we say we do. We are responsible for our actions

## **Excellence**

We expect the best from ourselves and each other.

## **Inclusion**

We respect and value the diversity of others and benefit from many points of view.

## Integrity

We do the right thing. We are committed to the highest ethical standards.

## **Life-long learning**

We share knowledge and expertise and are responsive to new challenges and opportunities

# Who we are

## **Board of Directors**

Top L to R: Professor Lorraine Sheppard (Chair), Professor Roianne West (Deputy Chair), Adjunct Professor Kylie Ward, Deb Blow

**Bottom Row:** Roslyn Jackson, Professor Joanne Gray, Annie Butler, Wendy Cross (resigned 6/6/23) As at 30/6/23

















## The Accreditation Committee Members

# **Enrolled Nurse Accreditation Committee**

Mrs Judy Peters
Dr Catriona Booker
Ms Susan Spozetta
Ms Emma Grady
Ms Linda Willington
Ms Michelle Hall
Ms Kathi Horton
Ms Corrine Op't Hoog

## Nurse Practitioner Accreditation Committee

Dr Jane Currie
Assoc Prof Dianne Crellin
Dr Petra Czarniak
Dr Kathleen Tori
Ms Leanne Boase
Prof Carol Grech
Ms Josephine Burton

## Registered Nurse Accreditation Committee

Prof Tracey Moroney
Distinguished Prof
Patsy Yates
Dr Ingrid Brooks
Prof Lauren McTier
Prof Karen Clark Burg
Dr Amanda Connors
Assoc Prof Frank Donnelly
Adj Prof Sally Robertson

## Midwife Accreditation Committee

Prof Fiona Bogassian
Dr Dianne Bloxsome
Dr Elaine Jefford
Dr Marnie Griffiths
Prof Kathleen Baird
Prof Linda Sweet
Dr Sara Bayes
Assoc Prof Donna Hartz

## Strategic Accreditation Advisory Committee

Prof Moira Williamson Ms Julianne Bryce Tracey Moroney Prof Kathleen Baird Mrs Judy Peters Dr Jane Currie

## Senior Management











L to R: Greg Cantwell, Alan Merritt, Kathryn Baird, David Richardson, Fiona Stoker retired on 30/11/2022.

# Educating the Nurse and Midwife of today & the future

ANMAC accredits Nursing and Midwifery Education Programs delivered by Education Providers in the university and vocational education sectors and registered training organisations.

Accreditation is provided by a team of nursing and/or midwifery peers against a set of standards approved by the Nursing and Midwifery Board of Australia. Only those students studying an accredited course are eligible to be registered with the Nursing and Midwifery Board of Australia on completion of their studies.

In 2022/23, forty-four (44) new nursing and midwifery programs were accredited. There were 148 changes to existing accredited programs, including eight new program delivery sites.

## THE 44 NEWLY ACCREDITED PROGRAMS INCLUDE:



**ENROLLED** NURSE **PROGRAMS** 



**REGISTERED** NURSE **PROGRAMS** 



**MIDWIFERY PROGRAMS** 

Including 1 re-entry program



**PRESCRIBING FOR MIDWIVES** 



**DUAL DEGREES** 



**NURSE PRACTITIONER PROGRAM** 

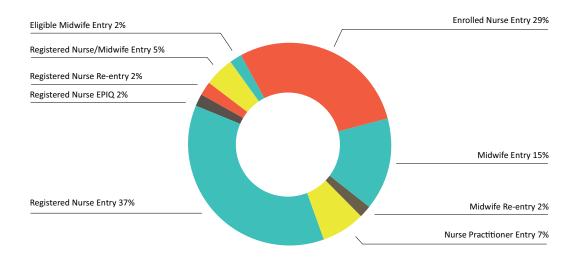
## 176 ACCREDITED Delivered by 106 STUDY PROGRAMS education provide STUDY PROGRAMS

# education providers



The ongoing impact of COVID-19 during this period on education programs remained. ANMAC processed 395 requests from education providers to reduce professional placement hours. In turn, this helped 4,293 students complete their studies throughout the COVID-19 years 2020-2023. ANMAC continued to provide support regarding the reduction in the number of professional placement hours for Registered and Enrolled nursing students, until 30 April 2023.

## Distribution of accredited programs by program type (30 June 2023)



# Contributing to the Nursing & Midwifery Workforce

Australia has a mix of domestically trained and overseas-born nurses and midwives to meet health workforce needs. Nurses and midwives migrating to Australia require a skills assessment to demonstrate they have the necessary qualifications, skills, and experience to work in Australia. ANMAC undertakes these assessments.

## **SKILLED MIGRATION SERVICES**

**INCREASE** 

in new applications when compared with applications made in 2021/2022

**IMPLEMENTED A NEW COMMUNICATIONS STRATEGY** 





**Introduced** new verification processes



Information sessions

AT UNIVERSITIES, TAFE'S AND RTO'S

**15502 NEW APPLICATIONS** 

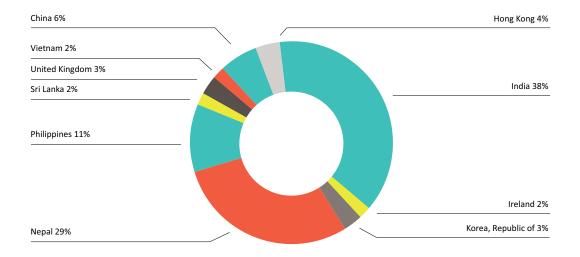


Began assessing personal care workers to support the Aged Care industry

In 2022/23, ANMAC undertook 16,270 assessments, a 95% increase on last year. This represents a 30% increase in applications from nurses living overseas, primarily from the United Kingdom and Hong Kong, who had the qualifications equivalent to those required for registration in Australia. However, India and Nepal remain the two countries where Nurses and Midwives are most likely to migrate from making up 67% of all applications.

Under agreement with the Department of Home Affairs, ANMAC has also commenced Assessments of Nursing Support Workers and Personal Care Assistants as part of the Aged Care Labour Agreement.

## **Top 10 Applicant Countries of Birth**



## International and **National Collaboration**

Collaboration, consultation, and engagement underpin the work at ANMAC. ANMAC consults widely and is consulted on many aspects of Nursing and Midwifery, from education programs, workforce issues, scope of practice, standards, students' clinical placements, and Birthing on Country.





## Consultations

- **Nurse Practitioner Standards**
- Registered Nurse Prescribing **Accreditation Standards**
- **Education Provider Stakeholder Engagement Survey**
- Independent review of health practitioner regulatory settings (Kruk Review), COAG, **National Cabinet**

## Collaboration


- Co-led webinars with the Department of Home Affairs and the Australian Community Workers Association (ACWA) to support the introduction of the Aged Care Industry Labour Agreement.
- Represented at the Aged Care Week Expo in Sydney with Australian Community Workers Association.
- CATSINaM 25th Anniversary Conference: Former CEO, Fiona Stoker, was an invited speaker on Education in Aboriginal and Torres Strait Islander Healthcare.
- 12th International Council of Nurses, Nurse Practitioner / Advanced Practice Nursing Conference – Invited Speaker – Global and National Perspectives on Regulation of Advanced Practice through the lens of critical discourse analysis.
- Inter Professional Education Colloquium 2022, 'Enlighten, empower, and emancipate: Planting the seeds to future proof our professions' hosted in partnership with Australian Pharmacy Council.

- Actively supporting the South Pacific Chief Nursing and Midwifery Officers Alliance Regional Quality Improvement Program which supports Pacific Island countries to strengthen their health systems nursing and midwifery education and practices.
- Participants in the Trans-Tasman Midwifery Education Consortium Conference 2023.
- Health Professional Accreditation Collaborative Forum and Forum of National Chairs members.
- Chief Nursing and Midwifery Office and are members of:
  - Nursing and Midwifery Strategic Reference Group
  - National Nursing Workforce Strategy -Strategic Advisory Group
  - Early Career Nurse and Midwife Working Group.
- Coalition of National Nursing and Midwifery Organisations (CoNNMO) is made up of 63 national nursing and midwifery organisations in an alliance to work collectively to advance the nursing and midwifery profession to improve health care.
- Council of Deans of Nursing and Midwifery (Aust & NZ).
- Nursing and Midwifery Board of Australia
- Department of Home Affairs.
- South Pacific Chief Nursing and Midwifery Alliance.

Above left: South Pacific Chief Nursing and Midwifery Officers Alliance Regional **Quality Improvement Program** 

Right: Former CEO, Fiona Stoker speaking at the CATINaM 25th **Anniversary Conference** 

## **Financials**





Nexis Canberra Level 5, 17 Moore Street Canberra ACT 2601 GPO 80x 500 Canberra ACT 2601 P: +61 2 6279 5400

## Independent Auditor's Report To the Members of the Australian Nursing and Midwifery Accreditation Council Limited

#### **Report on the Audit of the Financial Statements**

#### **Opinion**

We have audited the financial statements of Australian Nursing and Midwifery Accreditation Council Limited (the company) and controlled entities (the consolidated entity), which comprise the consolidated statement of financial position as at 30 June 2023, the consolidated statement of profit or loss and other comprehensive income, consolidated statement of changes in equity and the consolidated statement of cash flows for the year then ended, and notes to the financial statements, including a summary of significant accounting policies, and the directors' declaration.

In our opinion, the accompanying financial statements of the consolidated entity are in accordance with the Australian Charities and Not-for-profits Commission Act 2012, including:

- giving a true and fair view of the consolidated entity's financial position as at 30 June 2023 and of its financial performance for the year then ended; and
- (ii) complying with Australian Accounting Standards Simplified Disclosures and Division 60 of the Australian Charities and Not-for-profits Commission Regulation 2022.

#### **Basis for opinion**

We conducted our audit in accordance with Australian Auditing Standards. Our responsibilities under those standards are further described in the Auditor's Responsibility for the Audit of the Financial Statements section of our report. We are independent of the entity in accordance with the ethical requirements of the Accounting Professional and Ethical Standards Board's APES 110 Code of Ethics for Professional Accountants (including Independence Standards) (the Code) that are relevant to our audit of the financial statements in Australia. We have also fulfilled our other ethical responsibilities in accordance with the Code.

We believe that the audit evidence we have obtained is sufficient and appropriate to provide a basis for our opinion.

#### Other information

The directors are responsible for the other information. The other information comprises the information in Australian Nursing and Midwifery Accreditation Council Limited's directors' report for the year ended 30 June 2023, but does not include the financial statements and the auditor's report thereon.

Our opinion on the financial statements does not cover the other information and we do not express any form of assurance conclusion thereon.

In connection with our audit of the financial statements, our responsibility is to read the other information and, in doing so, consider whether the other information is materially inconsistent with the financial statements or our knowledge obtained in the audit or otherwise appears to be materially misstated.

## Audit. Tax. Advisory.

News Dursbarys (Audit) (ABN 21 84 530 270) is a firm of Chartered Accountants. It is affiliated with, but independent from News Auditable Pty Ltd. Resis Australia Pty Ltd is a member of News international, a leading, global network of independent accounting consulting firms. For more information please sea www.news.com.muflegit. Newther Folial International new Resist Australia Pty Ltd.grown's services in a feets.

Liability immediatelia a scheme approved under Profession of Staniferin Legislation,



If, based on the work we have performed, we conclude that there is a material misstatement of the other information we are required to report that fact. We have nothing to report in this regard.

#### Directors' responsibility for the financial statements

The directors of the company are responsible for the preparation of the financial statements that give a true and fair view in accordance with Australian Accounting Standards - Simplified Disclosures and the Australian Charities and Not-for-profits Commission Act 2012 and for such internal control as the directors determine is necessary to enable the preparation of the financial statements that give a true and fair view and are free from material misstatement, whether due to fraud or error.

In preparing the financial statements, the directors are responsible for assessing the consolidated entity's ability to continue as a going concern, disclosing, as applicable, matters related to going concern and using the going concern basis of accounting unless the directors either intend to liquidate the consolidated entity or to cease operations, or have no realistic alternative but to do so.

#### Auditor's responsibility for the audit of the financial statements

Our objectives are to obtain reasonable assurance about whether the financial statements as a whole are free from material misstatement, whether due to fraud or error, and to issue an auditor's report that includes our opinion. Reasonable assurance is a high level of assurance, but is not a guarantee that an audit conducted in accordance with the Australian Auditing Standards will always detect a material misstatement when it exists. Misstatements can arise from fraud or error and are considered material if, individually or in the aggregate, they could reasonably be expected to influence the economic decisions of users taken on the basis of the financial statements.

A further description of our responsibilities for the audit of the financial statements is located at The Australian Auditing and Assurance Standards Board website at: http://www.auasb.gov.au/auditors\_responsibilities/ar3.pdf. This description forms part of our auditor's report.

Nexia Duesburys (Audit)

Canberra, 13 September 2023

Cuin Munden

**G J Murphy** 

Joney Muy

## Consolidated Statement of Profit or Loss As at 30 June 2023

		2023	2022
	Note	\$	\$
REVENUE			
Revenue from contracts with customers	3	10,323,459	7,741,381
Other revenue	3	505,093	36,046
		10,828,552	7,777,427
EXPENSES			
Consultancy expenses		380,741	285,459
Corporate expenses		290,834	186,152
Depreciation and amortisation		284,541	418,216
Amortisation of lease assets		279,120	279,120
Employee expenses		4,298,409	3,560,101
Superannuation		454,267	346,785
Lease interest		53,010	68,170
IT Expenses		1,040,249	593,253
Lease expenses		8,056	7,706
Other property expenses		49,498	54,212
Recruitment expenses		91,735	77,803
Project contribution		105,859	-
Travel expenses		492,301	124,305
		7,828,620	6,001,282
Surplus/(Deficit) before income tax		2,999,932	1,776,145
Income tax expense	1(b)	-	-
Surplus/(Deficit) for the year		2,999,932	1,776,145
Total comprehensive income for the year		2,999,932	1,776,145

## Consolidated Statement of Financial Position As at 30 June 2023

Note         \$           ASSETS           Cash and cash equivalents         4,132,115         3,311,091           Trade and other receivables         92,698         362,089           Financial assets         12,617,031         10,616,555           Other assets         291,865         174,988           TOTAL CURRENT ASSETS         17,133,709         14,464,723           NON-CURRENT ASSETS         808,709         164,634           Property, plant and equipment         406,839         558,903           Intangible assets         108,709         164,634           Right-of-use assets         1,236,607         1,723,716           TOTAL NON-CURRENT ASSETS         1,236,607         1,723,716           TOTAL ASSETS         18,370,316         16,188,439           LIABILITIES         100,000         339,382           Lease liability         425,669         339,382           Employee provisions         613,781         591,342           Contract liabilities - income received in advance         1,460,805         2,091,143           TOTAL CURRENT LIABILITIES         250,000         250,000           Lease liabilities         742,009         1,167,678           Employee provisions		Note	2023	2022
CURRENT ASSETS           Cash and cash equivalents         4,132,115         3,311,091           Trade and other receivables         92,698         362,089           Financial assets         12,617,031         10,616,555           Other assets         291,865         174,988           TOTAL CURRENT ASSETS         17,133,709         14,464,723           NON-CURRENT ASSETS         1733,709         164,6723           Property, plant and equipment         406,839         558,903           Intangible assets         108,709         164,634           Right-of-use assets         1 721,059         1,000,179           TOTAL NON-CURRENT ASSETS         1,236,607         1,723,716           TOTAL ASSETS         18,370,316         16,188,439           LEASE HIABILITIES         393,629           Trade and other payables         546,069         339,388           Lease liabilities – income received in advance         1,460,805         2,091,143           TOTAL CURRENT LIABILITIES         3,046,324         3,415,502           NON-CURRENT LIABILITIES         3,046,324         3,415,602           NON-CURRENT LIABILITIES         3,046,324         3,6210           TOTAL NON-CURRENT LIABILITIES         1,005,011         1,453,888 <td></td> <td>\$</td> <td>\$</td>			\$	\$
Cash and cash equivalents         4,132,115         3,311,091           Trade and other receivables         92,698         362,089           Financial assets         12,617,031         10,616,555           Other assets         291,865         174,988           TOTAL CURRENT ASSETS         17,133,709         14,464,723           NON-CURRENT ASSETS         108,709         164,634           Property, plant and equipment         406,839         558,903           Intangible assets         108,709         16,001,79           Right-of-use assets         1         721,059         1,000,79           TOTAL NON-CURRENT ASSETS         1,236,607         1,723,716           TOTAL ASSETS         18,370,316         16,188,439           LIABILITIES           CURRENT LIABILITIES           Torade and other payables         546,069         393,629           Employee provisions         613,781         591,342           Contract liabilities – income received in advance         1,460,805         2,091,143           TOTAL CURRENT LIABILITIES         3,046,324         3,415,502           NON-CURRENT LIABILITIES         250,000         250,000           Lease liabilities         742,009         1,167,678	ASSETS			
Trade and other receivables         92,698         362,089           Financial assets         12,617,031         10,616,555           Other assets         291,865         174,988           TOTAL CURRENT ASSETS         17,133,709         14,464,723           NON-CURRENT ASSETS         108,709         558,903           Intangible assets         108,709         164,634           Right-of-use assets         1 721,059         1,000,179           TOTAL NON-CURRENT ASSETS         1,236,607         1,723,716           TOTAL ASSETS         18,370,316         16,188,439           LIABILITIES         CURRENT LIABILITIES         2           CURRENT LIABILITIES         546,069         339,388           Lease liability         425,669         393,629           Employee provisions         613,781         591,342           Contract liabilities – income received in advance         1,460,835         2,091,143           TOTAL CURRENT LIABILITIES         3,046,324         3,415,502           NON-CURRENT LIABILITIES         72,009         1,676,78           Employee provisions         13,002         36,210           TOTAL NON-CURRENT LIABILITIES         1,005,011         1,453,888           TOTAL LIABILITIES         4,051,3	CURRENT ASSETS			
Financial assets         12,617,031         10,616,555           Other assets         291,865         174,988           TOTAL CURRENT ASSETS         17,133,709         14,464,723           NON-CURRENT ASSETS         17,133,709         164,634           Property, plant and equipment         406,839         558,903           Intangible assets         108,709         164,634           Right-of-use assets         1         721,059         1,000,179           TOTAL NON-CURRENT ASSETS         1,236,607         1,723,716         10724,716           TOTAL ASSETS         18,370,316         16,188,439         14,248,439           LEASILITIES         3,046,609         339,388         1,224,669         393,629         1,224,669         393,629         1,224,716         1,22	Cash and cash equivalents		4,132,115	3,311,091
Other assets         291,865         174,988           TOTAL CURRENT ASSETS         17,133,709         14,464,723           NON-CURRENT ASSETS         17,133,709         14,464,723           Property, plant and equipment         406,839         558,903           Intangible assets         108,709         164,634           Right-of-use assets         1         721,059         1,000,179           TOTAL NON-CURRENT ASSETS         1,236,607         1,723,716           TOTAL ASSETS         18,370,316         16,188,439           LIABILITIES         30,000         339,388           Lease liability         425,669         393,629           Employee provisions         613,781         591,342           Contract liabilities – income received in advance         1,460,805         2,091,143           TOTAL CURRENT LIABILITIES         3,046,324         3,415,502           NON-CURRENT LIABILITIES         3,046,324         3,415,502           NON-CURRENT LIABILITIES         13,002         250,000           Lease liabilities         742,009         1,167,678           Employee provisions         13,002         36,210           TOTAL NON-CURRENT LIABILITIES         1,055,011         1,453,888           TOTAL NON-CURRENT L	Trade and other receivables		92,698	362,089
TOTAL CURRENT ASSETS         NON-CURRENT ASSETS         Property, plant and equipment       406,839       558,903         Intangible assets       108,709       164,634         Right-of-use assets       1       721,059       1,000,179         TOTAL NON-CURRENT ASSETS       1,236,607       1,723,716         TOTAL ASSETS       18,370,316       16,188,439         LIABILITIES         CURRENT LIABILITIES         Trade and other payables       546,069       339,388         Lease liability       425,669       393,3629         Employee provisions       613,781       591,342         Contract liabilities – income received in advance       1,460,805       2,091,143         TOTAL CURRENT LIABILITIES       3,046,324       3,415,502         NON-CURRENT LIABILITIES       250,000       250,000         Lease liabilities       742,009       1,167,678         Employee provisions       13,002       36,210         TOTAL NON-CURRENT LIABILITIES       1,005,011       1,453,888         TOTAL LIABILITIES       4,051,335       4,869,390         NET ASSETS       14,318,981       11,319,049         EQUITY         Retained s	Financial assets		12,617,031	10,616,555
NON-CURRENT ASSETS           Property, plant and equipment         406,839         558,903           Intangible assets         108,709         164,634           Right-of-use assets         1         721,059         1,000,179           TOTAL NON-CURRENT ASSETS         1,236,607         1,723,716           TOTAL ASSETS         18,370,316         16,188,439           LIABILITIES         CURRENT LIABILITIES           Trade and other payables         546,069         339,388           Lease liability         425,669         393,629           Employee provisions         613,781         591,342           Contract liabilities – income received in advance         1,460,805         2,091,143           TOTAL CURRENT LIABILITIES         3,046,324         3,415,502           NON-CURRENT LIABILITIES         250,000         250,000           Lease liabilities         742,009         1,167,678           Employee provisions         13,002         36,210           TOTAL NON-CURRENT LIABILITIES         1,005,011         1,453,888           TOTAL LIABILITIES         4,051,335         4,869,390           NET ASSETS         14,318,981         11,319,049           EQUITY         14,318,981         11,319,049	Other assets		291,865	174,988
Property, plant and equipment         406,839         558,903           Intangible assets         108,709         164,634           Right-of-use assets         1         721,059         1,000,179           TOTAL NON-CURRENT ASSETS         1,236,607         1,723,716           TOTAL ASSETS         18,370,316         16,188,439           LIABILITIES         CURRENT LIABILITIES           Trade and other payables         546,069         339,388           Lease liability         425,669         393,629           Employee provisions         613,781         591,342           Contract liabilities – income received in advance         1,460,805         2,091,143           TOTAL CURRENT LIABILITIES         3,046,324         3,415,502           NON-CURRENT LIABILITIES         742,009         1,167,678           Employee provisions         13,002         36,210           TOTAL NON-CURRENT LIABILITIES         1,005,011         1,453,888           TOTAL LIABILITIES         4,051,335         4,869,390           NET ASSETS         14,318,981         11,319,049           EQUITY           Retained surplus         14,318,981         11,319,049	TOTAL CURRENT ASSETS		17,133,709	14,464,723
Intangible assets         108,709         164,634           Right-of-use assets         1         721,059         1,000,179           TOTAL NON-CURRENT ASSETS         1,236,607         1,723,716           TOTAL ASSETS         18,370,316         16,188,439           LIABILITIES           CURRENT LIABILITIES           Trade and other payables         546,069         339,388           Lease liability         425,669         393,629           Employee provisions         613,781         591,342           Contract liabilities – income received in advance         1,460,805         2,091,143           TOTAL CURRENT LIABILITIES         3,046,324         3,415,502           NON-CURRENT LIABILITIES         742,009         1,167,678           Employee provisions         13,002         36,210           TOTAL NON-CURRENT LIABILITIES         1,005,011         1,453,888           TOTAL LIABILITIES         4,051,335         4,869,390           NET ASSETS         14,318,981         11,319,049           EQUITY           Retained surplus         14,318,981         11,319,049	NON-CURRENT ASSETS			
Right-of-use assets       1       721,059       1,000,179         TOTAL NON-CURRENT ASSETS       1,236,607       1,723,716         TOTAL ASSETS       18,370,316       16,188,439         LIABILITIES         CURRENT LIABILITIES         Trade and other payables       546,069       339,388         Lease liability       425,669       393,629         Employee provisions       613,781       591,342         Contract liabilities – income received in advance       1,460,805       2,091,143         TOTAL CURRENT LIABILITIES       3,046,324       3,415,502         NON-CURRENT LIABILITIES       250,000       250,000         Lease liabilities       742,009       1,167,678         Employee provisions       13,002       36,210         TOTAL NON-CURRENT LIABILITIES       1,005,011       1,453,888         TOTAL LIABILITIES       4,051,335       4,869,390         NET ASSETS       14,318,981       11,319,049         EQUITY         Retained surplus       14,318,981       11,319,049	Property, plant and equipment		406,839	558,903
TOTAL NON-CURRENT ASSETS         1,236,607         1,723,716           TOTAL ASSETS         18,370,316         16,188,439           LIABILITIES           CURRENT LIABILITIES           Trade and other payables         546,069         339,388           Lease liability         425,669         393,629           Employee provisions         613,781         591,342           Contract liabilities – income received in advance         1,460,805         2,091,143           TOTAL CURRENT LIABILITIES         3,046,324         3,415,502           NON-CURRENT LIABILITIES         250,000         250,000           Lease liabilities         742,009         1,167,678           Employee provisions         13,002         36,210           TOTAL NON-CURRENT LIABILITIES         1,005,011         1,453,888           TOTAL LIABILITIES         4,051,335         4,869,390           NET ASSETS         14,318,981         11,319,049           EQUITY         Retained surplus         14,318,981         11,319,049	Intangible assets		108,709	164,634
TOTAL ASSETS         18,370,316         16,188,439           LIABILITIES           CURRENT LIABILITIES         339,388           Lease liability         425,669         393,629           Employee provisions         613,781         591,342           Contract liabilities – income received in advance         1,460,805         2,091,143           TOTAL CURRENT LIABILITIES         3,046,324         3,415,502           NON-CURRENT LIABILITIES         250,000         250,000           Lease liabilities         742,009         1,167,678           Employee provisions         13,002         36,210           TOTAL NON-CURRENT LIABILITIES         1,005,011         1,453,888           TOTAL LIABILITIES         4,051,335         4,869,390           NET ASSETS         14,318,981         11,319,049           EQUITY           Retained surplus         14,318,981         11,319,049	Right-of-use assets	1	721,059	1,000,179
LIABILITIES         CURRENT LIABILITIES         Trade and other payables       546,069       339,388         Lease liability       425,669       393,629         Employee provisions       613,781       591,342         Contract liabilities – income received in advance       1,460,805       2,091,143         TOTAL CURRENT LIABILITIES       3,046,324       3,415,502         NON-CURRENT LIABILITIES       250,000       250,000         Lease liabilities       742,009       1,167,678         Employee provisions       13,002       36,210         TOTAL NON-CURRENT LIABILITIES       1,005,011       1,453,888         TOTAL LIABILITIES       4,051,335       4,869,390         NET ASSETS       14,318,981       11,319,049         EQUITY         Retained surplus       14,318,981       11,319,049	TOTAL NON-CURRENT ASSETS		1,236,607	1,723,716
CURRENT LIABILITIES         Trade and other payables       546,069       339,388         Lease liability       425,669       393,629         Employee provisions       613,781       591,342         Contract liabilities – income received in advance       1,460,805       2,091,143         TOTAL CURRENT LIABILITIES       3,046,324       3,415,502         NON-CURRENT LIABILITIES       250,000       250,000         Lease liabilities       742,009       1,167,678         Employee provisions       13,002       36,210         TOTAL NON-CURRENT LIABILITIES       1,005,011       1,453,888         TOTAL LIABILITIES       4,051,335       4,869,390         NET ASSETS       14,318,981       11,319,049         EQUITY         Retained surplus       14,318,981       11,319,049	TOTAL ASSETS		18,370,316	16,188,439
Trade and other payables         546,069         339,388           Lease liability         425,669         393,629           Employee provisions         613,781         591,342           Contract liabilities – income received in advance         1,460,805         2,091,143           TOTAL CURRENT LIABILITIES         3,046,324         3,415,502           NON-CURRENT LIABILITIES         250,000         250,000           Lease liabilities         742,009         1,167,678           Employee provisions         13,002         36,210           TOTAL NON-CURRENT LIABILITIES         1,005,011         1,453,888           TOTAL LIABILITIES         4,051,335         4,869,390           NET ASSETS         14,318,981         11,319,049           EQUITY           Retained surplus         14,318,981         11,319,049	LIABILITIES			
Lease liability       425,669       393,629         Employee provisions       613,781       591,342         Contract liabilities – income received in advance       1,460,805       2,091,143         TOTAL CURRENT LIABILITIES       3,046,324       3,415,502         NON-CURRENT LIABILITIES       250,000       250,000         Lease liabilities       742,009       1,167,678         Employee provisions       13,002       36,210         TOTAL NON-CURRENT LIABILITIES       1,005,011       1,453,888         TOTAL LIABILITIES       4,051,335       4,869,390         NET ASSETS       14,318,981       11,319,049         EQUITY         Retained surplus       14,318,981       11,319,049	CURRENT LIABILITIES			
Employee provisions       613,781       591,342         Contract liabilities – income received in advance       1,460,805       2,091,143         TOTAL CURRENT LIABILITIES       3,046,324       3,415,502         NON-CURRENT LIABILITIES       250,000       250,000         Lease liabilities       742,009       1,167,678         Employee provisions       13,002       36,210         TOTAL NON-CURRENT LIABILITIES       1,005,011       1,453,888         TOTAL LIABILITIES       4,051,335       4,869,390         NET ASSETS       14,318,981       11,319,049         EQUITY         Retained surplus       14,318,981       11,319,049	Trade and other payables		546,069	339,388
Contract liabilities – income received in advance       1,460,805       2,091,143         TOTAL CURRENT LIABILITIES       3,046,324       3,415,502         NON-CURRENT LIABILITIES       Provision for makegood       250,000       250,000         Lease liabilities       742,009       1,167,678         Employee provisions       13,002       36,210         TOTAL NON-CURRENT LIABILITIES       1,005,011       1,453,888         TOTAL LIABILITIES       4,051,335       4,869,390         NET ASSETS       14,318,981       11,319,049         EQUITY         Retained surplus       14,318,981       11,319,049	Lease liability		425,669	393,629
TOTAL CURRENT LIABILITIES       3,046,324       3,415,502         NON-CURRENT LIABILITIES       250,000       250,000         Provision for makegood       250,000       250,000         Lease liabilities       742,009       1,167,678         Employee provisions       13,002       36,210         TOTAL NON-CURRENT LIABILITIES       1,005,011       1,453,888         TOTAL LIABILITIES       4,051,335       4,869,390         NET ASSETS       14,318,981       11,319,049         EQUITY         Retained surplus       14,318,981       11,319,049	Employee provisions		613,781	591,342
NON-CURRENT LIABILITIES         Provision for makegood       250,000       250,000         Lease liabilities       742,009       1,167,678         Employee provisions       13,002       36,210         TOTAL NON-CURRENT LIABILITIES       1,005,011       1,453,888         TOTAL LIABILITIES       4,051,335       4,869,390         NET ASSETS       14,318,981       11,319,049         EQUITY         Retained surplus       14,318,981       11,319,049	Contract liabilities – income received in advance		1,460,805	2,091,143
Provision for makegood       250,000       250,000         Lease liabilities       742,009       1,167,678         Employee provisions       13,002       36,210         TOTAL NON-CURRENT LIABILITIES       1,005,011       1,453,888         TOTAL LIABILITIES       4,051,335       4,869,390         NET ASSETS       14,318,981       11,319,049         EQUITY         Retained surplus       14,318,981       11,319,049	TOTAL CURRENT LIABILITIES		3,046,324	3,415,502
Lease liabilities       742,009       1,167,678         Employee provisions       13,002       36,210         TOTAL NON-CURRENT LIABILITIES       1,005,011       1,453,888         TOTAL LIABILITIES       4,051,335       4,869,390         NET ASSETS       14,318,981       11,319,049         EQUITY       14,318,981       11,319,049	NON-CURRENT LIABILITIES			
Employee provisions         13,002         36,210           TOTAL NON-CURRENT LIABILITIES         1,005,011         1,453,888           TOTAL LIABILITIES         4,051,335         4,869,390           NET ASSETS         14,318,981         11,319,049           EQUITY           Retained surplus         14,318,981         11,319,049	Provision for makegood		250,000	250,000
TOTAL NON-CURRENT LIABILITIES         1,005,011         1,453,888           TOTAL LIABILITIES         4,051,335         4,869,390           NET ASSETS         14,318,981         11,319,049           EQUITY         14,318,981         11,319,049	Lease liabilities		742,009	1,167,678
TOTAL LIABILITIES 4,051,335 4,869,390  NET ASSETS 14,318,981 11,319,049  EQUITY  Retained surplus 14,318,981 11,319,049	Employee provisions		13,002	36,210
NET ASSETS       14,318,981       11,319,049         EQUITY       14,318,981       11,319,049	TOTAL NON-CURRENT LIABILITIES		1,005,011	1,453,888
EQUITY  Retained surplus  14,318,981  11,319,049	TOTAL LIABILITIES		4,051,335	4,869,390
Retained surplus <b>14,318,981</b> 11,319,049	NET ASSETS		14,318,981	11,319,049
	EQUITY			
TOTAL EQUITY 14,318,981 11,319,049	Retained surplus		14,318,981	11,319,049
	TOTAL EQUITY		14,318,981	11,319,049

#### **Australian Nursing and Midwifery Accreditation Council Limited**

ABN: 91 021 040 318

## **Directors' Declaration**

The directors of the Company declare that, in the directors' opinion:

The financial statements and notes, as set out on pages 9 to 26, are in accordance with the Australian Charities and Notfor-profits Commission Act 2012 and:

- comply with Australian Accounting Standards Simplified Disclosures and the Australian Charities and Not-(a) for-profits Commission Regulation 2022; and
- give a true and fair view of the financial position of the Group as at 30 June 2023 and of its performance for (b) the year ended on that date.

There are reasonable grounds to believe that the Company will be able to pay its debts as and when they become due and

This declaration is signed in accordance with subs 60.15(2) of the Australian Charities and Not-for-profits Commission Regulation 2022.

Lorraine Sheppard Affry Roslyn Jackson ...

13-9.23

Chair

Chair - Finance Audit and Risk Committee

Dated



